
Henri Matisse


Term 3 Art Assembly Term 3 Art Competition




Drawing With Scissors'



31 December 1869 – 3 November 1954




Even though Henri was a great painter, we are going to look at his <u>cutouts</u> pictures instead.



When Henri was 83 he made this paper cutout picture.
Do you know what it is supposed to be?






A Snail!

When Henri was an old man he made <u>cutout</u> pictures. Since he was sick so often he had to spend lots of time in bed. It was easier to cut out pictures than use a <u>paint brush</u>!



He called his new way of painting, "Drawing with Scissors,"



Most of his cutouts are free-form. In free-form art, the

shapes are irregular and not geometric.


## Here's how Henri made his cutouts;

- 1. First his assistants painted sheets of paper.
- 2. Then Henri cut out shapes.
- 3. Henri would change the way they were <u>arranged</u> on the paper.
- 4. The last step was to <u>paste</u> the cutouts down on paper.



## Once Henri made 20 cutout pictures for a book called "Tazz," Here are some pictures from "Tazz,"





Matisse always tried to <u>layer</u> the pieces he cut out, <u>Layer</u> means placing one piece over another.





## Even though Henri made most of his cutouts from bed, he used his <u>memory t</u>o get his ideas.





Icarus Henri was old and sick, but he kept on working. His daughter said that Henri worked right up to the day he died. People say some of his last cutout pictures are his greatest. Do you agree?

Term 3 Art Competition.

Can you create a collage in the style of Henri Matisse?

Send photographs of your entries to.... lynne. Walton Ouptonjunior.com Closing date -February 14th 2021

Keep hold of your art work so that we can display all the entries when we return.

Keep creating! Mrs Walton