Viking Academy Trust



Behaviour Policy Upton Junior School


The VIKING ACADEMY TRUST Behaviour Policy for Upton Junior School has been written after consultation with staff and following DfE guidance.

Approved by the Trust: Term 1 2023

Reviewed annually: Term 1

Last review date: Term 1 2023

Signed



Chair of Trust

Behaviour Policy

The Viking Academy Trust

Upton Junior School

Schools in the Viking Academy Trust (VAT)

Chilton Primary School
Ramsgate Arts Primary School
Upton Junior School

This Behaviour Policy is specific to Upton Junior School

1. Purpose

The purpose of the behaviour policy is to outline the expected standard of behaviour from all children attending Upton Junior School so that every learner can succeed in a safe and calm environment. The policy details school ethos and how children and staff should conduct themselves and apply and respond to the behaviour policy so that every child can meet their potential.

The policy outlines how Upton will:

- Provide a consistent approach to behaviour management
- Define what we consider to be unacceptable behaviour, including bullying
- Outline how pupils are expected to behave
- Summarise the **roles and responsibilities** of different people in the school community with regards to behaviour management
- Outline our system of rewards and sanctions

Behaviour Principles:

- Every pupil understands they have the right to feel safe, valued and respected, and learn free from the disruption of others
- All pupils, staff and visitors are free from any form of discrimination
- Staff and volunteers set an excellent example to pupils at all times
- Rewards, sanctions and reasonable force are used consistently by staff, in line with the behaviour policy
- The behaviour policy is understood by pupils and staff
- Pupils are helped to take responsibility for their actions

 Families are involved in behaviour incidents to foster good relationships between the school and pupils' home life

The governing board also emphasises that violence or threatening behaviour will not be tolerated in any circumstances.

2. Legislation, statutory requirements and Guidance

This policy is based on advice from the Department for Education (DfE) on:

- Behaviour in Schools Guidance 2022
- Searching, screening and confiscation at school
- The Equality Act 2010
- Use of reasonable force in schools
- Supporting pupils with medical conditions at school
- Keeping Children Safe in Education 2022
- Preventing and Tackling Bullying 2017
- Behaviour and Discipline in Schools: Guide for Governing Bodies
- Mental Health and Behaviour in Schools
- School suspension and exclusions

It is also based on the <u>special educational needs and disability (SEND) code of practice</u>. In addition, this policy is based on:

- Section 175 of the Education Act 2002, which outlines a school's duty to safeguard and promote the welfare of its pupils
- Sections 88-94 of the <u>Education and Inspections Act 2006</u>, which require schools to regulate pupils' behaviour and publish a behaviour policy and written statement of behaviour principles, and give schools the authority to confiscate pupils' property
- Schedule 1 of the Education (Independent School Standards) Regulations 2014; paragraph 7 outlines a school's duty to safeguard and promote the welfare of children, paragraph 9 requires the school to have a written behaviour policy and paragraph 10 requires the school to have an anti-bullying strategy
- <u>DfE guidance</u> explaining that academies should publish their behaviour policy and anti-bullying strategy online

3. Child on Child Abuse

As outlined in <u>Keeping Children Safe in Education 2022</u>, child-on-child abuse is most likely to include, but may not be limited to:

- Bullying (including cyberbullying, prejudice-based and discriminatory bullying)
- Abuse in intimate personal relationships between children (sometimes known as 'teenage relationship abuse')
- Physical abuse such as hitting, kicking, shaking, biting, hair pulling, or otherwise

- Causing physical harm (this may include an online element which facilitates, threatens and/or encourages physical abuse)
- Sexual violence
- Sexual harassment
- Causing someone to engage in sexual activity without consent
- Consensual and non-consensual sharing of nude and semi-nude images and/or videos
- Upskirting
- Initiation/hazing type violence and rituals

This behaviour policy treats child-on-child abuse as serious misconduct and outlines sanctions in response.

4. Bullying

Bullying can be defined as "behaviour by an individual or a group, repeated over time that intentionally hurts another individual either physically or emotionally". (DfE "Preventing and Tackling Bullying", July 2017)

Bullying is, therefore:

- Deliberately hurtful
- Repeated, often over a period of time
- Difficult to defend against

Bullying can include:

Type of bullying	Definition	
Emotional	Being unfriendly, excluding, tormenting, name calling, mocking, gossiping, spreading hurtful and/or untruthful rumours, taunting, making offensive comments	
Physical	Hitting, kicking, pushing, taking or hiding another's belongings, any use of violence	
Racial/Faith/Cultural	Racial taunts, graffiti, gestures	
Sexual	Explicit sexual remarks, display of sexual material, sexual gestures, unwanted physical attention,	

	comments about sexual reputation or performance, or inappropriate touching
Direct or indirect verbal	Name-calling, sarcasm, spreading rumours, teasing
Cyber-bullying / online	Bullying that takes place online, such as through social networking sites, messaging apps or gaming sites

The definitions above are covered and expanded upon in full in our <u>Anti Bullying Policy</u> which also outlines the school response to tackling and preventing bullying. This behaviour policy is designed in conjunction with the Anti Bullying Policy.

5. Leadership and Management

5.1 The governing board

The governing board is responsible for monitoring this behaviour policy's effectiveness and holding the Head of School to account for its implementation. Termly behaviour overviews will be reported to the governing body by the Head of School.

5.2 The SLT

The Head of School is responsible for the successful implementation and review of this behaviour policy.

The Assistant Heads will ensure that the school environment encourages positive behaviour and that staff deal effectively with poor behaviour. The Assistant Heads will monitor how staff implement this policy to ensure rewards and sanctions are applied consistently. Behaviour issues are recorded on Bromcom and the monitoring of this system is the responsibility of the Assistant Heads. Recorded incidents will be reviewed daily and appropriate response / action will be taken as a result.

The Heads of Year will take an active role in dealing with any behaviour issues.

5.3 Senior and Wider Leaders

Heads of Year will support the SLT and school staff in the effective implementation of this policy. They will support colleagues to ensure that it is consistently applied.

5.4 Staff

ALL Staff are responsible for:

- Building positive relationships with children
- Implementing the behaviour policy consistently
- Modelling positive behaviour
- Providing a personalised approach to the specific behavioural needs of particular pupils
- Recording behaviour incidents

The senior leadership team will support staff in responding to behaviour incidents.

5.5 Parents

Parents are expected to:

- Support their child in adhering to the behaviour policy and code of conduct
- Inform the school of any changes in circumstances that may affect their child's behaviour
- Discuss any behavioural concerns with the class teacher promptly

6. Positive Relationships

Fundamental to the success of any behaviour management approach is the foundation of positive relationships between adults and children within a school setting. <u>EEF Research</u> outlines that "Pupil behaviour has multiple influences, some of which teachers can manage directly. Understanding a pupil's context will inform effective responses to Misbehaviour. Every pupil should have a supportive relationship with a member of school staff".

Class based staff will ensure that they take action to build positive relationships with children and understand their influences. This will be achieved by:

- Meeting and greeting children at the classroom door every morning
- Using class and curriculum opportunities to get to know children
- Listening to children
- Use systems and reward to include and motivate all children
- Communicate regularly with parents
- Explicitly teaching the norms of good conduct and behaviour
- Noticing and praising excellent behaviour from all children
- Create a class environment where respect and kindness is the norm
- Create and maintain a stimulating and calm environment that encourages pupils to be engaged
- Display and consistently enforce the school rules, values, safety and playground codes.

ALL school staff will promote positive relationships by:

- Conducting themselves in a positive, kind and respectful manner
- Promoting and demonstrating the school rules and values
- Greeting children around the school
- Praising and thanking children for excellent behaviour and conduct
- Always managing behaviour in a calm and professional manner

When discussing or addressing conduct and behaviour, all staff will use consistent language choices.

e.g:

- "The rule" is statements
- "Remember to" reminders
- "Track the Speaker"
- Show me three good things

- Show me The Upton Way
- Show me Upton values

Staff will be careful to speak to children regarding their behaviour in a calm and considered way. They will avoid blaming and shaming and use non-verbal signals first before quiet and private conversations are held with children to address particular issues.

7. Pupil Code of Conduct - The Upton Way

The Upton Way refers to the code of conduct expected of children at Upton Junior School:

Upton Junior School Rules are:

- Be Ready
- Be Respectful
- Be Safe

Upton Junior School Values are:

- Friendship
- Aspiration
- Respect
- Resilience

Upton Junior School Safety Code:

- Remember to walk in and around school buildings
- Use toilets appropriately
- Tuck your chair in
- Make sure that an adult knows where you are
- Obey fire regulations
- Wash hands

Upton Junior School Playground Code:

- Walk sensibly down from the playground when you hear the whistle
- Ask if you need to leave playground
- Follow instructions
- Listen to all adults
- Play safely (remember the things that are not allowed)
- Walk to and from the playground
- Remember snacks and toilets

Pupils are expected to:

Follow the school rules and safety & playground codes

- Demonstrate school values in their behaviours, attitudes and interactions
- Behave in an orderly and self-controlled way
- Show respect to members of staff and each other
- In class, make it possible for all pupils to learn
- Move quietly around the school, on the left-hand side of the corridors
- Treat the school buildings and school property with respect
- Respect the property of others
- Wear the correct uniform at all times
- Accept sanctions when given
- Refrain from behaving in a way that brings the school into disrepute, including when outside school
- Show 'three good things' is lessons / assemblies: good sitting, good looking, good listening
- Use the appropriate learning signals in lessons
- In lessons demonstrate SLANT: sit up, listen, ask and answer questions, nod your head, track the speaker

8. Rewards and sanctions

8.1 List of rewards

Positive behaviour will be rewarded with:

- Praise
- Super-Star Learner / Over and Above / Gold Award Cards
- House Points
- Certificates
- Pupil of the week, Kindness Cup
- Stickers / table points / class points
- Letters/postcards or phone calls home to parents
- Special responsibilities/privileges

8.2 Behaviour Trophy:

 Classes that win the Behaviour Trophy are allowed additional time on the Upton Ship the following week

8.3 Weekly Points

- Children have 5 points per day (25 points per week)
- If all points are kept, a praise text is sent to parents each Friday
- After three weeks, if 75 points are kept, children earn a behaviour sticker
- The sixth sticker, earns a silver badge and the twelfth sticker earns a gold badge
- Every week, if all 25 points have been kept, a praise text is sent to parents

8.4 Individual Class Rewards:

• Each week the class who has kept the most points in every year group earn a behaviour 'rocket'. This rocket is added to the classroom behaviour display which

is the theme 'Shoot for the Stars'. Once the letters of the word 'superstars' have been covered by rockets, the class can earn a class reward. Rewards may include movie afternoons, additional play sessions etc.

8.5 Systems and Sanctions

Before any sanction is taken, the first step is always to praise children demonstrating excellent behaviour and meeting expectations.

Behaviour Systems

Behaviour	Action	
Poor Conduct and / or learning	Verbal warning is given with an	
behaviour	explanation of the issue with the	
e.g. talking when someone else is talking;	behaviour – e.g. the rule is be respectful	
calling out, not showing three good	and you are talking at the same time as	
things, distracting others, general	me, followed by an explanation of how the	
rudeness, getting out of seat, not	behaviour needs to improve. Reference to	
following instructions, shouting, arguing,	class posters and visuals will be made to	
bad manners when eating, swinging in	encourage children to improve their	
chair, poor attention and listening, poor	choices with their behaviour.	
uniform standard, not addressing		
teachers or children appropriately.		
Repeat of poor conduct and / or	A yellow card will be issued which will be	
learning behaviour	kept on the child's desk / on the carpet	
	in front of them. An explanation of why	
	the card has been issued and what	
	changes need to be made with conduct	
	will be given. A warning that it may be	
	changed to a red card if improvements	
	are not made will be given.	
	This card will be removed when	
	improvements in behaviour are observed.	
Yellow card remains with child at the	Expectations are re-set for the next	
end of a session	session.	
	1 point lost - this must be logged on	
	Bromcom	
	Any missed learning will need to be	
	completed	
Yellow card issued and no improvement	The yellow card is exchanged for a red	
in behaviour / decline in behaviour	card. Issues with behaviour and how this	
during a session / additional poor	must be improved are explained. Warning	
behaviour in a session	of consequence and next step explained.	
	The red card can be removed completely	
	if a child improves their conduct or can	

be exchanged for a yellow in response to
how behaviour is improving
Child will miss next lunch play -
supervised by a member of SLT. Pupils
will complete a 'debrief record' with SLT
aimed at ensuring they know how to
ensure this doesn't happen again.
Any missed learning will need to be
completed.
Class teachers will need to ensure that
they communicate with SLT to ensure
that the sanction is given.
2 points lost and recorded on Bromcom
Pupil sent to work in HoY class
-
SLT intervention

Some behaviours will earn an automatic card or sanction:

Poor behaviour -	Serious disruption in lessons and around the school		
	Non-completion of classwork		
Automatic yellow	Poor attitude and lack of respect to people and property		
card + sanction	Non-deliberate swearing / poor language use		
	Lying		
	Dishonesty		
	Teasing / unkindness		
	Silliness in toilets.		
	Damage to equipment or property through lack of care and/or		
	attention		
	Walking away from a member of staff		
	Leaving a room without permission		
	Leaving the playground without permission		
	Hurting child or member of staff by careless action or lack of		
	attention to safety (not deliberate)		
	Deliberate disrespect of environment - throwing paper towels /		
	rubbish on the floor		
Serious misconduct	Name calling		
Automatic red	Pushing / shoving / barging		
card + sanction	Physical harm to others - hitting, kicking, throwing something,		
	biting etc.		
	Swearing		
	Repeated lying after previous incidence		

Deliberate actions that can cause harm - pulling chairs away,
shutting doors on people

Unsafe or unsuitable behaviour in toilets - locking doors and crawling out, throwing water, any misuse of toilet paper, soap, paper towels etc.

Playing with key-pads / codes / exit buttons around the school

Serious misconduct: Automatic SLT intervention

Any behaviour which puts safety of children or staff at risk.

Any form of bullying

Any form of child on child abuse

Sexual assault, which is any unwanted sexual behaviour that causes humiliation, pain, fear or intimidation

Vandalism

Serious damage to property or equipment

Theft

Fighting

Physical or verbal aggression towards a child or member of staff

Physical assault of a child or member of staff

Racist, sexist, homophobic or discriminatory behaviour or language

Possession of any prohibited items (for which a search can be made). These are:

- Knives or weapons
- o Alcohol
- Illegal drugs
- Stolen items
- Tobacco and cigarette papers
- o Fireworks
- Pornographic images
- Any article a staff member reasonably suspects has been, or is likely to be, used to commit an offence, or to cause personal injury to, or damage to the property of, any person (including the pupil)

Exemplar of Negative Behaviour and there consequences following our school behaviour policy

Our scale of sanctions relates to incidents within a time-limited period. Repetition of the behaviours will, over time, trigger a range of other strategies and sancations e.g. a personsiled behaviour plan, part time table or an increased length of exculsion. Staff should always use strategies to de-escalate behaviour to avoid children moving to the higher stages too quickly. All behaviours below are indicative: can can not provide a complete list.

C		C .:
Stage	Indicative Behaviours	Sanctions
0	- Not settling quickly/lining up quickly	No sanctions at this
Verbal	- Not walking in line quietly/in correct order	stage. Use
Warning	- Fiddling/fidgeting	behaviour
	- Not looking at teacher	management
	- Not responding to whole class signals	strategies.
	- Initial off-task behaviour	
	- Uniform/dress issues	
-1	Several repetitions of stage o behaviour even after teacher	One point
One point	intraction.	deducted and loss
deducted	Examples include:	of a playtime
	- Pushing into line	Explain that if the
	- Dallying/dwdling	behaviour improves
<mark>Yellow</mark>	- Silly noises	the card will be
<u>Card</u>	- Talking with other pupils when not directed to	taken away, if not
	- Wander about class or school	the card will remain
	- Interupting class teacher when talking	and will be
	- Interupting other pupils	recorded on
	- Calling out	Bromcom and a
	- Not using apporpaite learning signals when in class	loss of a breaktime.
	- Bringing inappropiate items to school e.g. sweets	
	- Uniform/dress issues for a second day running	
-2	Repetiton of stage o or -1 behaviour	Additional point
Two		given
points	- Deliberately creating a disturbance	
deucted	- Accidential damage through carelessness	Two points given
	- Cheek/rudness/back-chat	
	- Off –hand comments	
Red Card	- Minor challenge to authority	
	- Annoying/upsetting other children	
	-Distracting children from their learning	
-2		Two points
Two	- General refusal to do anything	deducted
points	- Swearing	
deducted	- Verbal abuse	Detention given
	- Fighting	
Straight red card		
HoY or	Behaviour which poses a risk to others	Requires immidate
SLT to be	Examples may include:	involvement of
involved	- Deliberately throwing object with intention of breaking	senior staff – use of
ilivolved	them or hurting others	class red card or
		ciass i eu cai u ui
	- Damaging school/pupil's property	

- Leaving class without permission	adult contact with
- Repeated refusal to do set tasks	senior staff
- Continued or more serious chee/challenge to authority	
- Threatening behaviour	Could result in
- Repeatedly leaving classroom without permision	immidate
- Intentional harm to others	exclusion/contact
- Vandalsim/theft	with parents
- Extreme danger of violence	
- Leaving the school premisis	

8.7 Monitoring and Response to repeated incidents

All points lost as a result of cards issued must be recorded on Bromcom.

Issue	Action
22 points or less by the end of the week	A member of the leadership team will speak with the child to re-set expectations for the following week. Class teacher will speak to parents
2 red cards in a week (not earned back or issued automatically)	Child will spend one session / lesson with the HoS or member of the leadership team completing class work after teaching input. Lunchtimes will also be missed as a result of both cards. Class teachers must verbally inform HoS / AHT to ensure sanction is prompt
3 weeks of less than 22 points within a term	Parents informed - Behaviour Card issued (suitable for child) This must be signed by a member of SLT at the end of every session. When card is completed, it must be handed to an Assistant Head to be retained.
4 red cards in two consecutive weeks	Behaviour Card issued (suitable for child) This must be signed by a member of SLT at the end of every day. When card is completed, it must be handed to an Assistant Head to be retained.
3 red cards on the playground within a term	Playground privileges removed and social skills support in place for a term. Parents informed

Should behaviour not improve or issues consistently be repeated, additional sanction and consequence may be implemented:

Timetable	Parent meeting		
adjustment or	Hours in school adjusted to allow child to demonstrate required		
reduction	behaviours and become successful. Hours to increase over time.		
	SLT & SENco involvement		
	Behaviour plan written		
Internal	A child will spend a period of time	Internal exclusion may be	
Exclusion	out of class with a senior leader,	given after a stand-alone	
	completing class work.	behaviour or child-on-child	
	Parent meeting	abuse incident.	
	Behaviour plan written	e.g. hurting children or staff	
		with deliberate action,	
		aggression, serious damage to	
		equipment or property, leaving	
	the school site		
Alternative	Consistent behaviour issues after in	•	
Hours	child being sent home at lunchtime and being asked to return to		
	school at 3:15 until 5:00 to complete the afternoon class work with		
	a member of SLT		
	Parent meeting		
	Behaviour plan in place		
Suspension	Consistent behaviour issues after	A suspension may be given	
	alternative hours may result in a	without the sequence of	
	child being suspended	internal exclusion and	
	Behaviour plan	alternative hours: child-on-	
		child abuse, uncontrollable	
		aggression, seriously hurting a	
		child or member of staff,	
		behaviour which puts safety of	
		others at significant risk	
Exclusion	Consistent behaviour issues after	A child may be excluded for a	
	alternative hours and / or	significant incident or issue	
	suspension may result in a child	without other sanction being	
C. an an air	being excluded implemented previously.		

- Suspension: will follow DFE and Kent Guidance
- Exclusion will follow DFE and Kent Guidance.
- <u>Viking Academy Trust Exclusions Policy</u> can be found on the Trust website (www.vikingacademytrust.com)

8.8 Serious Incident Forms:

These must be completed after an incident where a child:

- Seriously hurt a child
- Harmed an adult

- Caused significant disruption
- Caused significant damage to property
- Had a prolonged period of disruptive behaviours
- Left the school site

Senior Leaders will direct staff to complete a serious incident form for other behaviour issues not listed above as appropriate.

Serious Incident Form

9. Support Strategies:

Upton Junior School will implement a range of support strategies in response to the need of individuals. These will be used to support children to meet the behaviour standards expected at the school.

Behaviour Charts

- If a child has identified barriers to consistently keeping points each week, an alternative method of tracking days where all points have been kept may be implemented to ensure a child can work towards Upton badges
- A visual representation of each day where points are kept will be held in the classroom, enabling a child to work towards 15 days (which do not have to be consecutive). When 15 days have been achieved, the child can earn an Upton badge.
- Alternative charts to track success may also be implemented and these will be designed to suit the needs to the child.

Behaviour Cards:

- Both class and / or playground behaviour cards may be issued.
- A grade of 1-4 is awarded for behaviour for each session throughout the day (class) or each break time session throughout the day. 1 is awarded for outstanding behaviour with 4 being the lowest grade possible.
- The card must be signed by a member of SLT at the end of each day. Failure to do this results in an automatic 4 for the next day.
- If a child receives a 4, parents are informed by the class teacher
- Any 4's on the card result in the behaviour card continuing for another week
- Three 4's in a day or four 4's in a week result in an internal exclusion
- Each new term is a "fresh start"
- Parents will be informed should their child be "at risk" of being placed on a behaviour card.

Pastoral Support

The school uses a range of pastoral support strategies to support behaviour including:

- Peer mentoring / buddies
- External counselling services

• Children's Champion

External Agency Support

The school will also consult external agencies to support children's behaviour. These include:

- LIFT (Local Inclusion Forum)
- Thanet Inclusion Support Service
- THRIVE
- NELFT
- Speech and Language Support

Behaviour Plans

Behaviour plans will be written by the SENCo and other relevant staff (e.g. class teacher, Assistant Head, Teaching Assistants) and shared with parents. They will contain detail regarding barriers and challenges that children face with their behaviours and outline strategies to support and overcome these. They will be shared with parents and regularly reviewed to ensure that strategies are appropriate and take in to account any advice given by external agencies. Staff will be supported by the SENCo and Senior Leaders to implement strategies effectively.

10. Off-site behaviour

Sanctions may be applied where a pupil has misbehaved off-site when representing the school, such as on a school trip or on the way to or from school.

11. Malicious allegations

Where a pupil makes an accusation against a member of staff and that accusation is shown to have been malicious, the Head of School will discipline the pupil in accordance with this policy.

Please refer to our child protections and managing allegations policy for more information on responding to allegations. The Head of School will also consider the pastoral needs of staff accused of misconduct.

12. Use of Reasonable Force

In line with DFE Advice Use of Reasonable Force

Miss Arthur (Head of School); Miss Scarr, Mr Kettle (Assistant Heads) and Miss Claxton (SENCo) are members of staff trained in the use of physical intervention and restraint via Team Teach.

De-escalation techniques should be employed before physical restraint is considered.

In some rare circumstances, staff may use reasonable force to restrain a pupil to prevent them:

- Causing disorder
- Hurting themselves or others
- Damaging property

Incidents of physical restraint must:

- Always be used as a last resort
- Be applied using the minimum amount of force and for the minimum amount of time possible
- Be used in a way that maintains the safety and dignity of all concerned
- Never be used as a form of punishment
- Be recorded and reported to parents (serious incident log form)

12.1 Confiscation

Any prohibited items found in pupils' possession will be confiscated. These items will not be returned to pupils.

We will also confiscate any item which is harmful or detrimental to school discipline. These items will be returned to pupils after discussion with senior leaders and parents, if appropriate.

Searching and screening pupils is conducted in line with the DfE's <u>latest guidance on</u> <u>searching, screening and confiscation.</u>

13. Pupil support

The school recognises its legal duty under the Equality Act 2010 to prevent pupils with a protected characteristic from being at a disadvantage. Consequently, our approach to challenging behaviour may be differentiated to cater to the needs of the pupil.

The school's special educational needs co-ordinator will evaluate a pupil who exhibits challenging behaviour to determine whether they have any underlying needs that are not currently being met.

Where necessary, support and advice will also be sought from specialist teachers, an educational psychologist, medical practitioners and/or others, to identify or support specific needs.

When acute needs are identified in a pupil, we will liaise with external agencies and plan support programmes for that child. We will work with parents to create the plan and review it on a regular basis

14. Pupil transition

To ensure a smooth transition to the next year, pupils have transition sessions with their new teacher(s). In addition, staff members hold transition meetings. To ensure behaviour is continually monitored and the right support is in place, information related to pupil behaviour issues may be transferred to relevant staff at the start of the term or year. Information on behaviour issues may also be shared with new settings for those pupils transferring to other schools.

15. Training

Our staff are provided with training on managing behaviour on induction and regularly throughout the school year as part of continued professional development. Particular training is given to Early Career Teachers and staff working with children with

identified barriers. 'Team Teach' training for members of SLT is renewed every three years.

16. Monitoring arrangements

This behaviour policy will be reviewed by the Head of School and governing body every year. It will be updated and reviewed in line with any changes to DFE guidance.

17. Links with other policies

This behaviour policy is linked to the following policies:

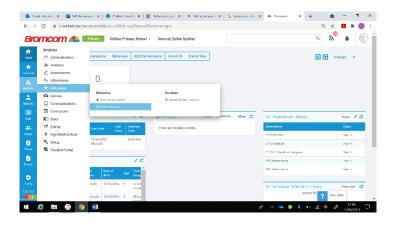
- Child Protection
- Anti-Bullying
- Acceptable Use
- Use of Mobile and Smart Technology and Social Media
- Exclusions Policy
- Staff Code of Conduct
- Online Safety
- Managing allegations
- Whistleblowing

18 Links to Key Survey Forms:

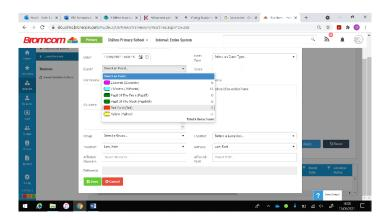
- Serious Incident Report
- Racial Incident
- Bullying Incident

Appendix 1: Recording behaviour incidents (red and yellow cards on Bromcom)

Go to Modules, Behaviour, Event Records



Select New Behaviour Entry and completed details - only add comments to the 'Internal Comments' section and click save when completed.



- Behaviour Tracking is transferred electronically to an excel document which is shared with teaching staff every three weeks.
- All Yellow and Red card notifications are sent by email to the SLT as part of the monitoring process

20. Exemplar of Negative Behaviour and consequences

Our scale of sanctions relates to incidents within a time-limited period. Repetition of the behaviours will, over time, trigger a range of other strategies and sancations e.g. a personsiled behaviour plan, part time table or an increased length of exculsion. Staff should always use strategies to de-escalate behaviour to avoid children moving to the higher stages too quickly. All behaviours below are indicative: can can not provide a complete list.

Stage	Indicative Behaviours	Sanctions
0	- Not settling quickly/lining up quickly	No sanctions at
Verbal	- Not walking in line quietly/in correct order	this stage. Use
Warning	- Fiddling/fidgeting	behaviour
	- Not looking at teacher	management
	- Not responding to whole class signals	strategies.
	- Initial off-task behaviour	
	- Uniform/dress issues	
-1	Several repetitions of stage 0 behaviour even after	One point
One point	teacher intraction.	deducted and
deducted	Examples include:	loss of a
	- Pushing into line	playtime
	- Dallying/dwdling	Explain that if
<mark>Yellow</mark>	- Silly noises	the behaviour
<u>Card</u>	- Talking with other pupils when not directed to	improves the card
	- Wander about class or school	will be taken
	- Interupting class teacher when talking	away, if not the
	- Interupting other pupils	card will remain
	- Calling out	and will be

-		
	- Not using apporpaite learning signals when in class	recorded on
	- Bringing inappropiate items to school e.g. sweets	Bromcom and a
	- Uniform/dress issues for a second day running	loss of a
		breaktime.
-2	Repetiton of stage 0 or -1 behaviour	Additional point
Two		given
points	- Deliberately creating a disturbance	
deucted	- Accidential damage through carelessness	Two points given
	- Cheek/rudness/back-chat	
	- Off -hand comments	
Red Card	- Minor challenge to authority	
	- Annoying/upsetting other children	
	-Distracting children from their learning	
-2		Two points
Two	- General refusal to do anything	deducted
points	- Swearing	
deducted	- Verbal abuse	Detention given
	- Fighting	
Straight		
red card		
HoY or	Behaviour which poses a risk to others	Requires immidate
SLT to	Examples may include:	involvement of
be	- Deliberately throwing object with intention of	senior staff - use
involved	breaking them or hurting others	of class red card
	- Damaging school/pupil's property	or adult contact
	- Leaving class without permission	with senior staff
	- Repeated refusal to do set tasks	
	- Continued or more serious chee/challenge to	Could result in
	authority	immidate
	- Threatening behaviour	exclusion/contact
	- Repeatedly leaving classroom without permision	with parents
	- Intentional harm to others	
	- Vandalsim/theft	
	- Extreme danger of violence	
	- Leaving the school premisis	